Impacts of the Pandemic on Disadvantaged Populations

November 19, 2020

Ehsan Rahimi, Ali Shamshiripour, and Kouros Mohammadian University of Illinois at Chicago







Disadvantaged groups in the U.S.

- Women
- Low-income HHs (Income < \$25K)
- Hispanics and Latinos
- Black or African-Americans
- American Indian and Alaska Natives
- Americans with a disability
- Adults with less than a high school diploma
- Unemployed individuals
- Non-citizen immigrants
- Single recent mothers
- Service workers
- Children under five

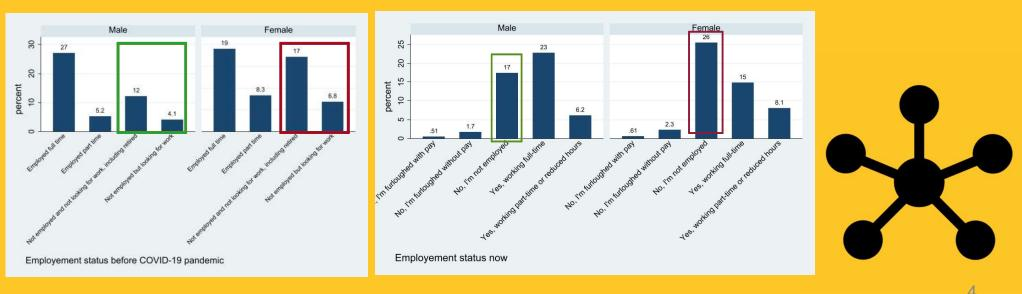
How is employment impacted?



Female population

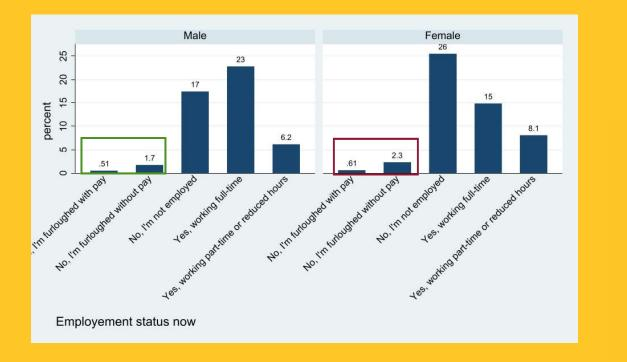
More Female lost their jobs

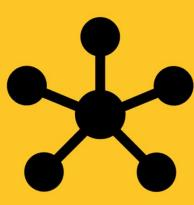
Female: more than 2% Male: less than 1%



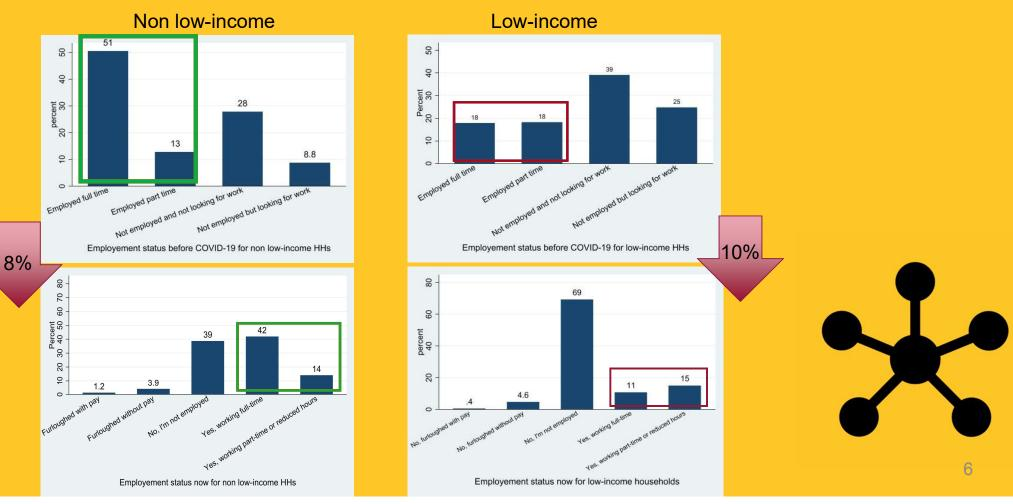
Female population

More Female are furloughed





More Low-income HHs lost their jobs



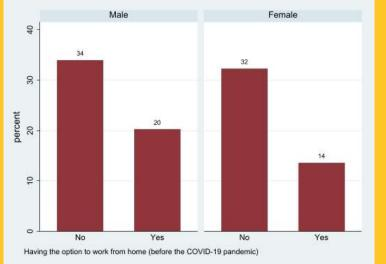
How is Commute impacted?

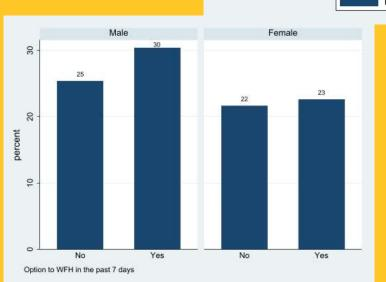
Working From Home (WFH)

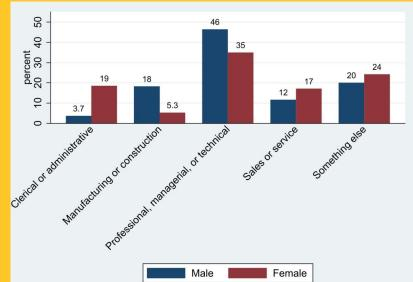
Female population

Less opportunity to WFH

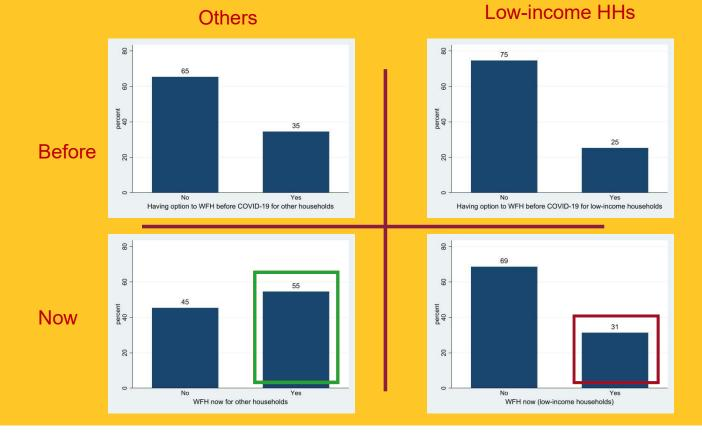
(before and during the pandemic)

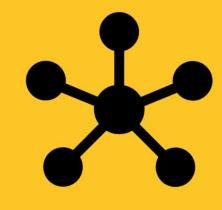






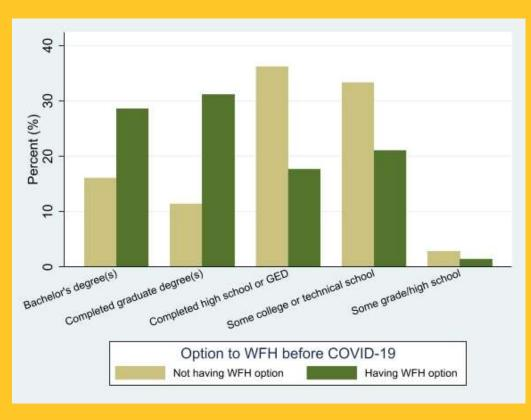
Less opportunity to WFH before and during the pandemic

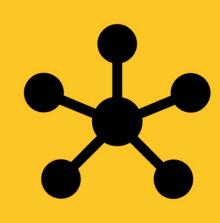




Education & WFH

Less opportunity to WFH for individuals with lower educations

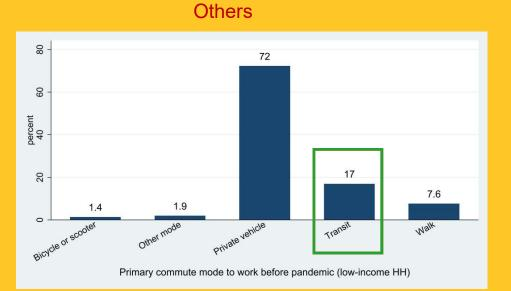


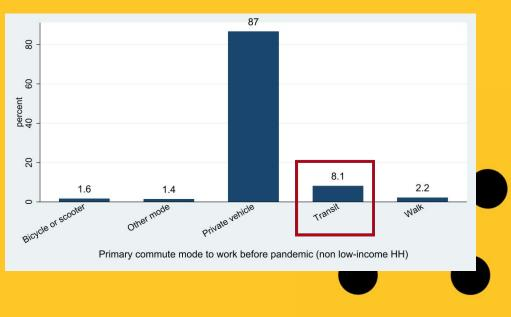


How will Commute Mode be impacted?

Mode Choice Decision

Low-income HHs are more dependent on public transit

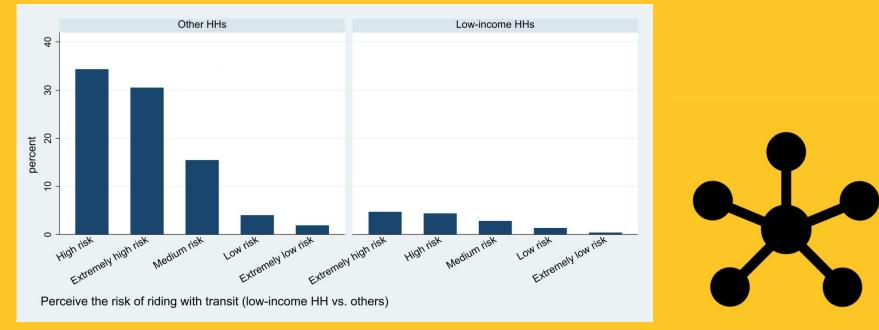




Low-income HHs

Low-income HHs have almost similar pattern regarding perceived risk of riding

with public transit



Learn More At

covidfuture.org

Thank you!

Ehsan Rahimi (erahim4@uic.edu)

Ali Shamshiripour (ashams5@uic.edu)

Dr. Kouros Mohammadian (kouros@uic.edu)

Acknowledgments

Dr. Sara Khoeini, Dr. Deborah Salon, Dr. Ram Pendyala, Dr. Sybil Derrible, Denise C. Silva, Matthew Conway, Rishabh Chauhan.







